information for Kineret.

Kineret® (anakinra) For injection, for subcutaneous use Initial U.S. Approval: 2001

00076-01

-RECENT MAJOR CHANGES-

 Indications and Usage, CAPS (1.2) Dosage and Administration, CAPS (2.2) 12/2012 Warnings and Precautions (5.1; 5.6)

-INDICATIONS AND USAGE-

Kineret is an interleukin-1 receptor antagonist indicated for: Rheumatoid Arthritis (RA)

· Reduction in signs and symptoms and slowing the progression of structural damage in moderately to severely active rho arthritis, in patients 18 years of age or older who have failed 1 or more disease modifying antirheumatic drugs (DMARDs) (1.1)

Cryopyrin-Associated Periodic Syndromes (CAPS)

 Treatment of Neonatal-Onset Multisystem Inflammatory Disease (NOMID) (1.2)

Rheumatoid Arthritis (RA)

- The recommended dose of Kineret for the treatment of patients with rheumatoid arthritis is 100 mg/day administered daily by subcutaneous injection. The dose should be administered a approximately the same time every day (2.1)
- administered every other day for RA patients who have severe renal insufficiency or end stage renal disease (defined as creatinine clearance < 30 mL/min, as estimated from serum creatinine levels) (2.3)

Cryopyrin-Associated Periodic Syndromes (CAPS)

- The recommended starting dose of Kineret is 1-2 mg/kg daily for NOMID patients. The dose can be individually adjusted to a maximum of 8 mg/kg daily to control active inflammation.
- Kineret dose every other day for NOMID patients who have severe renal insufficiency or end stage renal disease (defined as creatinine clearance < 30 mL/min, as estimated from serum creatinine levels) (2.3) See full prescribing information for administration

instructions (2.4)

-- DOSAGE FORMS AND STRENGTHS --100~mg/0.67~mL solution for subcutaneous injection. Graduated syringe allows for doses between 20~and~100~mg.~(2.4)

• Known hypersensitivity to *E coli*-derived proteins, Kineret, or to any component of the product. (4)

-WARNINGS AND PRECAUTIONS--

• In RA, discontinue use if serious infection develops. In Kinerettreated NOMID patients, the risk of a NOMID flare when discontinuing Kineret treatment should be weighed against the potential risk of continued treatment. Do not initiate Kineret in patients with active infections. (5.1)

• Use in combination with Tumor Necrosis Factor (TNF)

- · Hypersensitivity reactions, including anaphylactic reactions
- The impact of treatment with Kineret on active and/or chronic infections and the development of malignancies is not
- Live vaccines should not be given concurrently with Kineret

Rheumatoid Arthritis (RA)

site reaction, worsening of rheumatoid arthritis, upper respiratory tract infection, headache, nausea, diarrhea, sinusitis, arthralgia, flu like-symptoms, and abdominal pain (6.1) NOMID

The most common AEs during the first 6 months of treatment arthralgia, pyrexia, and nasopharyngitis (6.2)

patients treated with concurrent Kineret and etanercept therapy than in patients treated with etanercept alone. Use of Kineret in combination with TNF blocking agents is not recommended (7)

- · Geriatric use: Because there is a higher incidence of infections in the elderly population in general, caution should be used in treating the elderly (8.5)
- excreted by the kidney, and the risk of toxic reactions to this drug may be greater in patients with impaired renal function (8.6)

See 17 for PATIENT COUNSELING INFORMATION and FDA-approved patient labeling

FULL PRESCRIBING INFORMATION: CONTENTS*

- 1.1 Active Rheumatoid Arthritis
- 2 DOSAGE AND ADMINISTRATION
- 2.1 Active Rheumatoid Arthritis
- 2.4 Administration
- CONTRAINDICATIONS

- 5.2 Use With TNF Blocking Agents
- 5.4 Immunosuppression
- 5.6 Neutrophil Count

Kineret® (anakinra)

- blocking agents is not recommended (5.2)
- and angioedema, have been reported (5.3)
- known (5.4)
- Neutrophil counts should be assessed prior to initiating Kineret
- treatment, and while receiving Kineret, monthly for 3 months, and thereafter quarterly for a period up to 1 year (5.6)

--ADVERSE REACTIONS---

Most common adverse reactions (incidence ≥ 5%) are injection

(incidence >10%) are injection site reaction, headache, vomiting,

To report SUSPECTED ADVERSE REACTIONS, contact 1-866-773-5274 or FDA at 1-800-FDA-1088 or

- Pediatric use: Kineret is indicated for use in pediatric patients

Revised: 10/2013

1 INDICATIONS AND USAGE

- 1.2 Cryopyrin-Associated Periodic Syndromes (CAPS)

- WARNINGS AND PRECAUTIONS
- 5.3 Hypersensitivity Reactions

6 ADVERSE REACTIONS

8.1 Pregnancy

7 DRUG INTERACTIONS

8.3 Nursing Mothers

8.6 Renal Impairment 8.7 Hepatic Impairment

12 CLINICAL PHARMACOLOGY

13 NONCLINICAL TOXICOLOGY

14.1 Clinical studies in RA

14.2 Clinical studies in NOMID

13.1 Carcinogenesis, Mutagenesis, Impairment of

16 HOW SUPPLIED/STORAGE AND HANDLING

* Sections or subsections omitted from the full prescribing

FULL PRESCRIBING INFORMATION

Kineret® (anakinra)

Kineret is indicated for the reduction in signs and symptom

of age or older who have failed 1 or more disease modifying

(TNF) blocking agents [see Warnings and Precautions (5.2)].

1.2 Cryopyrin-Associated Periodic Syndromes (CAPS)

Kineret is indicated for the treatment of Neonatal-Onset

Multisystem Inflammatory Disease (NOMID).

2 DOSAGE AND ADMINISTRATION

2.1 Active Rheumatoid Arthritis

same time every day.

2.3 Renal Impairment

(12.3)].

injection

and slowing the progression of structural damage in moderately

to severely active rheumatoid arthritis (RA), in patients 18 years

antirheumatic drugs (DMARDs). Kineret can be used alone or in

ombination with DMARDs other than Tumor Necrosis Factor

The recommended dose of Kineret for the treatment of patients

with rheumatoid arthritis is 100 mg/day administered daily by

subcutaneous injection. Higher doses did not result in a higher

response. The dose should be administered at approximately the

split into twice daily administrations. Each syringe is intended

for a single use. A new syringe must be used for each dose. Any unused portion after each dose should be discarded.

Physicians should consider administration of the prescribed dose

clearance < 30 mL/min, as estimated from serum creatinine levels)

[see Use in Specific Populations (8.6) and Clinical Pharmacology

of Kineret every other day for patients who have severe renal

insufficiency or end stage renal disease (defined as creatinine

17 PATIENT COUNSELING INFORMATION

12.1 Mechanism of Action

12.3 Pharmacokinetics

Fertility

15 REFERENCES

14 CLINICAL STUDIES

information are not listed.

1 INDICATIONS AND USAGE

1.1 Active Rheumatoid Arthritis

8.4 Pediatric Use

8.5 Geriatric Use

10 OVERDOSAGE

11 DESCRIPTION

7.1 TNF Blocking Agents

8 USE IN SPECIFIC POPULATIONS

- 6.3 Postmarketing Experience
- 6.1 Clinical Studies Experience in RA6.2 Clinical Studies Experience in NOMID

provider to the patient or caregiver. Patients or caregivers should not be allowed to administer Kineret until the patient or caregiver has demonstrated a thorough understanding of procedures and an ability to inject the product correctly. The prescribed dose of Kineret should be administered according to the instructions for use and any unused portions discarded. After administration of

Instructions on appropriate use should be given by the healthcare Kineret it is essential to follow the proper procedure for disposal of syringes and any residual drug. See the "Information for Patients" insert for detailed instructions on the handling and injection of

Do not use Kineret beyond the expiration date shown on the carton. Visually inspect the solution for particulate matter and discoloration before administration. There may be trace amount of small, translucent-to-white amorphous particles of protein in the solution. The prefilled syringe should not be used if the solution is discolored or cloudy, or if foreign particulate matter is present. If the number of translucent-to-white amorphous particles in a given syringe appears excessive, do not use this

3 DOSAGE FORMS AND STRENGTHS

 $100\ mg/0.67\ mL$ solution for subcutaneous injection. Graduated syringe allows for doses between 20 and 100 mg.

4 CONTRAINDICATIONS

Kineret® (anakinra)

2.4 Administration

Kineret is contraindicated in patients with known hypersensitivity to *E coli*-derived proteins, Kineret, or any components of the product [see *Hypersensitivity Reactions* (5.3)].

5 WARNINGS AND PRECAUTIONS 5.1 Serious Infections

Kineret has been associated with an increased incidence of

serious infections (2%) vs. Placebo (< 1%) in clinical trials in RA. Administration of Kineret in RA should be discontin if a patient develops a serious infection. In Kineret treated NOMID patients the risk of a NOMID flare when discontinu Kineret treatment should be weighed against the potential risk of continued treatment. Treatment with Kineret should not be initiated in patients with active infections. The safety and efficacy of Kineret in immunosuppressed patients or in patients with chronic infections have not been evaluated.

Drugs that affect the immune system by blocking tumor necrosi factor (TNF) have been associated with an increased risk of reactivation of latent tuberculosis (TB). It is possible that taking drugs such as Kineret that blocks IL-1 increases the risk of TB o other atypical or opportunistic infections. Health care providers should follow current CDC guidelines both to evaluate for and to treat possible latent tuberculosis infections before initiating therapy with Kineret.

5.2 Use With TNF Blocking Agents

In a 24-week study of concurrent Kineret and etanercept therapy in RA patients, the rate of serious infections in the combination arm (7%) was higher than with etanercept alone (0%). The combination of Kineret and etanercept did not result in higher ACR response rates compared to etanercept alone [see *clinical studies (14)*]. Use of Kineret in combination with TNF blocking agents is not recommended.

5.3 Hypersensitivity Reactions

sitivity reactions, including anaphylactic reactions and angioedema, have been reported with Kineret. If a severe ypersensitivity reaction occurs, administration of Kineret hould be discontinued and appropriate therapy initiated. The needle cover of the prefilled syringe contains dry natural rubber (a derivative of latex), which may cause allergic reactions in individuals sensitive to latex

5.4 Immunosuppression

The impact of treatment with Kineret on active and/or chronic infections and the development of malignancies is not known [see Adverse Reactions (6)].

Call your doctor for medical advice about side effects. You may report side effects to FDA at 1-800-FDA-

How should I store Kineret?

Kineret® (anakinra)

diphtheria toxoids vaccine was adn

In a placebo-controlled clinical trial (n = 126), no difference

was detected in anti-tetanus antibody response between the

Kineret. No data are available on the effects of vaccination with

data are available on either the effects of live vaccination or the

secondary transmission of infection by live vaccines in patients

receiving Kineret. Therefore, live vaccines should not be given

Patients receiving Kineret may experience a decrease in

neutrophil counts. Neutrophil counts should therefore be assessed prior to initiating Kineret treatment, and while

receiving Kineret, monthly for 3 months, and thereafter

(WHO) toxicity grade compared with 2% in the placebo control group. Nine Kineret-treated patients (0.4%)

arterly for a period up to 1 year. In the placebo-controlled

studies, 8% of RA patients receiving Kineret had decreases in

neutrophil counts of at least one World Health Organization

experienced neutropenia (ANC < 1 x 10⁹/L). This is discussed

in more detail in the Adverse Reactions (6): Hematologic Events

(6.1) section. In 43 NOMID patients followed for up to 60

months 2 patients experienced neutropenia that resolved over

Because clinical trials are conducted under widely varying

time during continued Kineret treatment. [see Adverse Reactions

conditions, adverse reaction rates observed in the clinical trials of

a drug cannot be directly compared to rates in the clinical trials of another drug and may not reflect the rates observed in clinical

Serious Infections – [see Warnings and Precautions (5.1)]

The most common adverse reaction with Kineret is injection-

site reactions. These reactions were the most common reason

for withdrawing from studies. The data described herein reflect

1 and 4 used the recommended dose of 100 mg per day. The

patients studied were representative of the general population of

he most common and consistently reported treatment-related

adverse event associated with Kineret is injection-site reaction

(ISR). In Studies 1 and 4, 71% of patients developed an ISR.

which was typically reported within the first 4 weeks of therapy

The majority of ISRs were reported as mild (72.6% mild, 24.1% moderate and 3.2% severe). The ISRs typically lasted for 14 to

28 days and were characterized by 1 or more of the following:

In Studies 1 and 4 combined, the incidence of infection was

incidence of serious infections in Studies 1 and 4 was 2% in

39% in the Kineret-treated patients and 37% in placebo-treated patients during the first 6 months of blinded treatment. The

Kineret-treated patients and 1% in patients receiving placebo over

6 months. The incidence of serious infection over 1 year was 3%

in Kineret-treated patients and 2% in patients receiving placebo

These infections consisted primarily of bacterial events such as

cellulitis, pneumonia, and bone and joint infections. Majority

Patients with asthma appeared to be at higher risk of developing

of patients (73%) continued on study drug after the infection

resolved. No serious opportunistic infections were reported.

serious infections when treated with Kineret (8 of 177 patient

4.5%) compared to placebo (0 of 50 patients, 0%). In open-

label extension studies, the overall rate of serious infections was

stable over time and comparable to that observed in controlled

erythema, ecchymosis, inflammation, and pain.

exposure to Kineret in 3025 patients, including 2124 exposed for

least 6 months and 884 exposed for at least one year. Studies

Neutropenia, particularly when used in combination with

other inactivated antigens in patients receiving Kineret. No

Kineret and placebo treatment groups when the tetanus/

5.5 Immunizations

5.6 Neutrophil Count

6 ADVERSE REACTIONS

TNF blocking agents

patients with rheumatoid arthritis.

Injection-site Reactions

6.1 Clinical Studies Experience in RA

The most serious adverse reactions were:

- Store Kineret in the refrigerator between 36°F to
- Do not freeze or shake Kineret.
- Keep Kineret and all medicines out of the reach of

children.

of Kineret. Medicines are sometimes prescribed for purposes

other than those listed in a patient leaflet. Do not use Kineret for a condition for which it was not prescribed.

important information about Kineret. If you would like more information about Kineret, talk with your healthcare provider. You can ask your healthcare provider or pharmacist for information about Kineret that is written for health professionals.

Water for Injection, USP.

Kineret® (anakinra)

trials. In clinical studies and postmarketing experience, cases of opportunistic infections have been observed and included fungal, mycobacterial and bacterial pathogens. Infections have been noted in all organ systems and have been reported in patients receiving Kineret alone or in combination with immunosuppressive agents. In patients who received both Kineret and etanercept for up to

24 weeks, the incidence of serious infections was 7%. The most common infections consisted of bacterial pneumonia (4 cases) and cellulitis (4 cases). One patient with pulmonary fibrosis and pneumonia died due to respiratory failure.

Malignancies

Among 5300 RA patients treated with Kineret in clinical trials for a mean of 15 months (approximately 6400 patient years of treatment), 8 lymphomas were observed for a rate of 0.12 cases/100 patient years. This is 3.6 fold higher than the rate of lymphomas expected in the general population, based on the National Cancer Institute's Surveillance, Epidemiology and End Results (SEER) database.3 An increased rate of lymphoma up to several fold, has been reported in the RA population, and may be further increased in patients with more severe disease activity. Thirty-seven malignancies other than lymphoma were observed. Of these, the most common were breast, respiratory system, and digestive system. There were 3 melanomas observed n Study 4 and its long-term open-label extension, greater than the 1 expected case. The significance of this finding is not known. While patients with RA, particularly those with highly active disease, may be at a higher risk (up to several fold) fo the development of lymphoma, the role of IL-1 blockers in the development of malignancy is not known.

Hematologic Events In placebo-controlled studies with Kineret, 8% of patients receiving Kineret had decreases in total white blood counts of at least one WHO toxicity grade, compared with 2% of placebo patients. Nine Kineret-treated patients (0.4%) developed neutropenia (ANC < 1 x 10⁹/L). 9% of patients receiving Kineret had increases in eosinophil differential percentage of at least one WHO toxicity grade, compared with 3% of placebo patients. Of patients treated concurrently with Kineret and etanercept 2% developed neutropenia (ANC < 1 x 10⁹/L). While neu one patient developed cellulitis which recovered with antibiotic therapy. 2% of patients receiving Kineret had decreases in platelets, all of WHO toxicity grade one, compared to 0% of placebo patients. Hypersensitivity Reactions

Hypersensitivity reactions including anaphylactic reactions, angioedema, urticaria, rash, and pruritus have been reported with

As with all therapeutic proteins, there is potential for mmunogenicity. In Studies 1 and 4, from which data is available for up to 36 months, 49% of patients tested positive for antianakinra binding antibodies at one or more time points using a biosensor assay. Of the 1615 patients with available data at Week 12 or later, 30 (2%) tested positive for neutralizing antibodies in a cell-based bioassay. Of the 13 patients with available follow-up data, 5 patients remained positive for neutralizing antibodies at the end of the studies. No correlation between antibody development and adverse events was observed. The detection of antibody formation is highly dependent on the sensitivity and specificity of the assays. Additionally, the observed incidence of intibody (including neutralizing antibody) positivity in an assay may be influenced by several factors, including sample handling concomitant medications, and underlying disease. For these reasons, comparison of the incidence of antibodies to Kineret with the incidence of antibodies to other products may be misleading. Other Adverse Events

Table 1 reflects adverse events in Studies 1 and 4, that occurred with a frequency of \geq 5% in Kineret-treated patients over a

The reporting rate for infections was higher during the first 6 hs of treatment (2.3 infections/patient year) compared to after the first 6 months (1.7 infections/patient year). The most common infections were upper respiratory tract infection sinusitis, ear infections, and nasopharyngitis. There were no deaths r permanent treatment discontinuations due to infections. n one patient Kineret administration was temporarily stopped luring an infection and in 5 patients the dose of Kineret was ncreased due to disease flares in connection with infections. Thirteen infections in 7 patients were classified as serious, the ost common being pneumonia and gastroenteritis occurring in 3 and 2 patients, respectively. No serious opportunistic infections were reported. The reporting frequency for infections was highest in patients <12 years of age. Hematologic Events

years, with the exception of infections and related symptoms being

After start of Kineret treatment neutropenia was reported in 2 patients. One of these patients experienced an upper respirator tract infection and an otitis media infection. Both episodes of neutropenia resolved over time with continued Kineret treatment

patients during the 60-month study period. Out of the 17 ISRs 11 (65%) occurred during the first month and 13 (76%) were reported during the first 6 months.

Kineret® (anakinra)

Put the carton containing the remaining prefilled

Step 2.

figure B. If the expiration date has passed, do not use the syringe. Call your pharmacist or call

Kineret® 20 mg 80 mg Single Hear Single Use: Discard Any Unused Portion Expiration Date Exp. XXXXXX

refrigerator and leave it in room temperature for 30 minutes before your injection.

is clear and colorless. It is normal to see a small amount of tiny particles that are white, or that you can see through. **Do not** inject the medicine if it is cloudy or discolored, or has large or colored particles. Call your healthcare provider or pharmacist if you have any questions about your Kineret prefilled syringe.

Gather all the supplies you will need for your injection.

Make sure the liquid medicine in the prefilled syring

Wash your hands with soap and warm water.

chills

 have any open sores on your body You may get an infection if you receive live vaccines while you use Kineret. You should not receive live vaccines while you use Kineret.

- allergic reactions. Stop using Kineret and call your healthcare provider or get emergency help right away if you have any of
- trouble breathing
- wheezing severe itching
- decreased ability of your body to fight infections (immunosuppression). It is not known if treatment with medicines that cause immunosuppression, like Kineret, affect your risk of getting cancer.

Kineret® (anakinra)

- low white blood cell count (neutropenia). Kineret may cause you to have a lower number of certain white blood cells (neutrophils). Neutrophils are important in fighting infections. You should have blood tests before starting treatment with Kineret, then monthly for 3 months. After the first 3 months
- you should have your blood tested every 3 months for up to 1 year. The most common side effects of Kineret include:
- injection site skin reactions. The symptoms of injection site skin reactions may include:

swelling

- redness - bruising
- itching stinging
- Most injection site reactions are mild, happen early during treatment, and last about 14 to 28 days. Injection site reactions have been observed less frequently in people with NOMID.
- rheumatoid arthritis (RA) gets worse even with treatment, if you already have RA

nausea and vomiting

- joint pain
- feeling like you have the flu • sore throat or runny nose

These are not all of the possible side effects of Kineret For more information, ask your healthcare provider or

Kineret® (anakinra)

46°F (2°C to 8°C).

• Keep Kineret in its original carton and away from

General Information about the safe and effective use

Do not give Kineret to other people, even if they have the same symptoms that you have. It may harm them. This Patient Information leaflet summarizes the most

For more information go to <u>www.kineretrx.com</u> or call 1-866-773-5274.

chloride, anhydrous citric acid, and polysorbate 80 in

Kineret® (anakinra)

Instructions for Use Kineret® (KIN-eh-ret)

(anakinra) For injection, for subcutaneous use

Read this Instructions for Use before you start using Kineret and each time you get a refill. There may be new information. This information does not take the place of talking to your healthcare provider about your

medical condition or your treatment. Supplies you will need to give your Kineret injection: See Figure A.

• 1 Kineret prefilled syringe 1 alcohol wipe

injection you will need:

• 1 dry sterile gauze or tissue

• 1 puncture-resistant sharps disposal container **EQUIPMENT:** To give yourself a subcutaneous

Figure A



alcohol wipes

Setting up for your injection:

Take the carton containing the prefilled syringes of

a sterile gauze or

A new pre-filled syringe of Kineret

Kineret out of the refrigerator. Remove the prefilled syringe from the box that matches the day of the week.

patients, doses up to 7.6 mg/kg/day have been maintained for up to 15 months. There were 24 serious adverse events (SAEs)

rted in 14 of the 43 treated patients. The most common type of SAEs reported were infections [see Warnings and Precaution. (5.1)]. Five SAEs were related to lumbar puncture, which vas part of the study procedure. There were no per ations of study drug treatment due to AEs. Doses were adjusted in 5 patients because of AEs; all were dose increases connection with disease flares. The reporting frequency of AEs was highest during the first 6 months of treatment. The incidence of AEs did not increase over time, and no new types

The data described herein reflect an open-label study in 43 NOMID patients exposed to Kineret for up to 60 months adding

Patients were treated with a starting dose of 1 to 2 mg/kg/day

depending on the severity of disease. Among pediatric NOMID

and an average maintenance dose of 3-4 mg/kg/day adju

Kineret® (anakinra)

(Studies 1 and 4)

Upper Respiratory Tract Infecti

6.2 Clinical Study Experience in NOMID

up to a total exposure of 159.8 patient years

Preferred term

Headache

Nausea

Diarrhea

Arthralgia

Flu Like Symptom

Abdominal Pain

Worsening of RA

Table 1: Percent of RA Patients Reporting Adverse Events

(n = 733)

29%

100 mg/day (n = 1565)

71%

19%

14%

12%

8%

7%

6%

6%

5%

of AEs emerged. The most commonly reported AEs during the first 6 months of treatment (incidence >10%) were injection site reaction (ISR), headache, vomiting, arthralgia, pyrexia, and nasopharyngitis (Table 2). The most commonly reported AEs during the 60-month study period, calculated as the number of events/patient years of exposure, were arthralgia, headache, pyrexia, upper respiratory tract infection, nasopharyngitis, and rash. The AE profiles for different age groups <2 years, 2-11 years and 12-17 years corresponded to the AE profile for patients ≥18

more frequent in patients <2 years.

Injection Site Reactions In total, 17 injection site reactions (ISRs) were reported in 10

syringes back in the refrigerator.

Find a clean, flat work surface, such as a table. Check the expiration date on the syringe label. **See**

1-866-773-5274 for assistance.

Take the Kineret prefilled syringe out of the

How should I use Kineret? Each Kineret dose comes in a prefilled glass syringe. - skin rash, redness, or swelling outside of the • Read the Instructions for Use at the end of this • sinus infection What are the ingredients in Kineret? There are 7 syringes in each new Kineret box, 1 for injection site area Patient Information for information about the right • pain in your stomach area Active ingredients: anakinra each day of the week. Use a new Kineret syringe each way to use Kineret. dizziness or fainting Inactive ingredients: disodium EDTA, sodium Tell your healthcare provider if you have any side effect day. Use the Kineret prefilled syringe that matches the • Use Kineret exactly as your healthcare provider tells - fast heartbeat or pounding in your chest day of the week until all 7 syringes are used. that bothers you or that does not go away. (tachvcardia) • You may not have to use all of the liquid medicine

Patient Information Kineret® (KIN-eh-ret) (anakinra)

place of talking to your healthcare provider about your

Kineret is a prescription medicine called an interleukin-1 receptor antagonist (IL-1ra) used to: • Reduce the signs and symptoms and slow the damage of moderate to severe active rheumatoid arthritis

Periodic Syndromes (CAPS) called Neonatal-Onset Multisystem Inflammatory Disease (NOMID Kineret is not for children with Juvenile Rheumatoid

Who should not use Kineret?

• proteins made from bacteria called E Coli. Ask your healthcare provider if you are not sure.

• anakinra or any of the ingredients in Kineret. See the end of this leaflet for a complete list of ingredients in

Before you use Kineret, tell your healthcare provider • have an infection, a history of infections that keep

coming back or other problems that can increase

- --DOSAGE AND ADMINISTRATION---
- Physicians should consider a dose of 100 mg of Kineret
- Physicians should consider administration of the prescribed
 - --CONTRAINDICATIONS---

SODI Kineret® (anakinra) 1

For injection, for subcutaneous use

Read this Patient Information before you start using Kineret and each time you get a refill. There may be

medical condition or your treatment. What is Kineret?

new information. This information does not take the

(RA) in people age 18 years and older when 1 or more other drugs for RA have not worked. • Treat people with a form of Cryopyrin-Associated

Do not use Kineret if you are allergic to:

What should I tell my healthcare provider before

Kineret® (anakinra)

your risk of infections.

- cover on the prefilled syringe contains latex. Do not handle the needle cover if you are allergic to latex. have kidney problems

• have an allergy to rubber or latex. The inner needle

• are scheduled to receive any vaccines. People using

• are pregnant or plan to become pregnant. It is not

known if Kineret will harm your unborn baby.

medicines you take, including prescription and

Ask your healthcare provider for a list of these

Know the medicines you take. Keep a list of your

over-the-counter medicines, vitamins, and herbal

supplements. Kineret and other medicines may affect

Kineret should not receive live vaccines.

• are breastfeeding or plan to breastfeed. It is not known if Kineret passes into your breast milk. You and your healthcare provider should decide if you will use Kineret or breastfeed. Tell your healthcare provider about all the

Especially, tell your healthcare provider if you take certain other medicines that: • affect your immune system called Tumor Necrosis

medicines and show it to your healthcare provider and pharmacist when you get a new prescription.

each other and cause serious side effects.

Factor (TNF) blockers

medicines if you are not sure.

in the prefilled syringe. Your healthcare provider will show you how to find the correct dose of Kineret for you or your child. • Kineret is given by injection under your skin.

- --DRUG INTERACTIONS---• A higher rate of serious infections has been observed in RA
- --- USE IN SPECIFIC POPULATIONS--
- · Renal impairment: This drug is known to be substantially

2.2 Cryopyrin-Associated Periodic Syndromes (CAPS) mended starting dose of Kineret is 1-2 mg/kg for 2.2 Cryopyrin-Associated Periodic Syndromes (CAPS)2.3 Renal Impairment NOMID patients. The dose can be individually adjusted to a maximum of 8 mg/kg daily to control active inflan Adjust doses in 0.5 to 1.0 mg/kg increments. Once daily administration is generally recommended, but the dose may be DOSAGE FORMS AND STRENGTHS

• Inject Kineret at about the same time each day.

• If you have a kidney problem your healthcare

What are the possible side effects of Kineret?

provider may need to change how often you use your Kineret injections. • If you miss a dose of Kineret, talk to your healthcare

provider to find out when you should use your next

Kineret may cause serious side effects, including: • serious infections.

Kineret® (anakinra)

healthcare provider right away if you: - get an infection - have any sign of an infection including a fever or

Kineret may lower your ability to fight infections.

During your treatment with Kineret, call your

- these symptoms of an allergic reaction: - swelling of your face, lips, mouth or tongue
- sweating

treatment due to injection site reactions.

The immunogenicity of Kineret in NOMID patients was not

Table 2. Most common (>10% of patients) treatmentemergent adverse events during the first 6 months

of Kineret treatment				
	Safety population (N=43) Total exposure in patient years= 2			
Preferred term	N (%)	Number of events /patient year		
Injection site reaction	7 (16.3%)	0.5		
Headache	6 (14.0%)	0.7		
Vomiting	6 (14.0%)	0.6		
Arthralgia	5 (11.6%)	0.6		
Pyrexia	5 (11.6%)	0.4		
Nasopharyngitis	5 (11.6%)	0.3		

The most common adverse reactions occurring after the first 6-month period of treatment with Kineret (up to 60 months of treatment) included: arthralgia, headache, pyrexia, upper respiratory tract infection, nasopharyngitis, and rash.

6.3 Postmarketing Experience

The following adverse reactions have been identified during postapproval use of Kineret. Because these reactions are reported voluntarily from a population of uncertain size, it is not always possible to reliably estimate their frequency or establish a causal relationship to drug exposure.

- Hepato-biliary disorders:
- elevations of transaminases non-infectious hepatitis

7 DRUG INTERACTIONS

No drug-drug interaction studies in human subjects have been conducted. Toxicologic and toxicokinetic studies in rats did not demonstrate any alterations in the clearance or toxicologic profile of either methotrexate or Kineret when the two agents were

7.1 TNF Blocking Agents

A higher rate of serious infections has been observed in patients treated with concurrent Kineret and etanercept therapy than in patients treated with etanercept alone [see Warnings and Precautions (5.2)]. Two percent of patients treated concurrently with Kineret and etanercept developed neutropenia (ANC < 1×10^9 /L). Use of Kineret in combination with TNF blocking agents is not recommended.

8 USE IN SPECIFIC POPULATIONS

8.1 Pregnancy

Teratogenic effects: Pregnancy Category B: There are no adequate and well-controlled studies of Kineret in pregnant women. Reproductive studies have been performed in rats and rabbits at doses up to 25 times the maximum recommended human dose (on a mg/kg basis at a maternal dose of 200 mg/kg/day) and have revealed no evidence of impaired fertility or harm to the fetus due to Kineret. Because animal reproduction studies are not always predictive of human response Kineret should be used during pregnancy only if clearly needed.

8.3 Nursing Mothers

It is not known whether Kineret is secreted in human milk. Because many drugs are secreted in human milk, caution should be exercised if Kineret is administered to nursing women.

8.4 Pediatric Use

The NOMID study included 36 pediatric patients: 13 below 2 years, 18 between 2 and 11 years, and 5 between 12 and 17 years of age. A subcutaneous Kineret starting dose of 1-2 mg/kg/day was administered in all age groups. An average maintenance dose

Kineret® (anakinra)

of 3-4 mg/kg/day was adequate to maintain clinical response throughout the study irrespective of age but a higher dose was on occasion, required in severely affected patients. The prefilled syringe does not allow doses lower than 20 mg to be administered. eret was studied in a single randomized, blinded multi-center trial in 86 patients with polyarticular course Juvenile Rheumatoid Arthritis (JRA; ages 2-17 years) receiving a dose of 1 mg/kg subcutaneously daily, up to a maximum dose of 100 mg. The 50 patients who achieved a clinical response after a 12-week open-label run-in were randomized to Kineret (25 patients) or placebo (25 patients), administered daily for an additional 16 weeks. A subset of these patients continued open-label treatment with Kineret for up to 1 year in a companion extension study. An adverse event profile similar to that seen in adult RA patients was observed in these studies. These study data are insufficient to demonstrate efficacy and, therefore, Kineret is not recommended for pediatric use in Juvenile Rheumatoid Arthritis.

8.5 Geriatric Use

A total of 752 RA patients ≥ 65 years of age, including 163 patients ≥ 75 years of age, were studied in clinical trials. No differences in safety or effectiveness were observed between these patients and younger patients, but greater sensitivity of some older individuals cannot be ruled out. Because there is a higher incidence of infections in the elderly population in general, caution should be used in treating the elderly. This drug is known to be substantially excreted by the kidney, and the risk of toxic reactions to this drug may be greater in patients with impaired

8.6 Renal Impairment

This drug is known to be substantially excreted by the kidney, and the risk of toxic reactions to this drug may be greater in patie with impaired renal function [see *Clinical Pharmacology* (12.3)].

8.7 Hepatic Impairment

No formal studies have been conducted examining the pharmacokinetics of Kineret administered subcutaneously in patients with hepatic impairment.

10 OVERDOSAGE

There have been no cases of overdose reported with Kineret in clinical trials of RA or NOMID. In sepsis trials no serious toxicities attributed to Kineret were seen when administered at mean calculated doses of up to 35 times those given patients with RA over a 72-hour treatment period.

11 DESCRIPTION

Kineret (anakinra) is a recombinant, nonglycosylated form of the human interleukin-1 receptor antagonist (IL-1Ra). Kineret differs from native human IL-1Ra in that it has the addition of a single methionine residue at its amino terminus. Kineret consists of 153 amino acids and has a molecular weight of 17.3 kilodaltons. It is produced by recombinant DNA technology using an E. coli bacterial expression system. Kineret is supplied in single use prefilled glass syringes with 27 gauge needles as a sterile, clear, colorless-to-white, preservative free solution for daily subcutaneous (SC) administration. The solution may contain trace amounts of small, translucent-to-white amorphous proteinaceous particles. Each prefilled glass syringe contains: 0.67 mL (100 mg) of anakinra in a solution (pH 6.5) containing disodium EDTA (0.12 mg), sodium chloride (5.48 mg), anhydrous citric acid (1.29 mg), and polysorbate 80 (0.70 mg) in Water for Injection,

12 CLINICAL PHARMACOLOGY

12.1 Mechanism of Action

Kineret blocks the biologic activity of IL-1 alpha and beta by competitively inhibiting IL-1 binding to the interleukin-1 type I receptor (IL-1RI), which is expressed in a wide variety of tissues and organs. IL-1 production is induced in response to inflammatory stimuli and mediates various physiologic response including inflammatory and immunological responses. IL-1 has a broad range of activities including cartilage degradation by its induction of the rapid loss of proteoglycans, as well as stimulation of bone resorption. The levels of the naturally occurring IL-1Ra in synovium and synovial fluid from RA patients are not sufficient to compete with the elevated amount of locally produced IL-1.

Kineret® (anakinra)

ontaneous mutations in the CIAS1/NLRP3 gene have been identified in a majority of patients with cryopyrin-associated periodic syndromes such as NOMID. CIAS1/NLRP3 encodes or cryopyrin, a component of the inflammasome. The activated ome results in proteolytic maturation and secretion of IL-1 β , which has an important role in the systemic inflammation and manifestations of NOMID.

12.3 Pharmacokinetics

The absolute bioavailability of Kineret after a 70 mg subcutaneous bolus injection in healthy subjects (n = 11) is 95%. In subjects with RA, maximum plasma concentrations of Kineret occurred 3 to 7 hours after subcutaneous administration of Kineret at nically relevant doses (1 to 2 mg/kg; n = 18); the terminal halflife ranged from 4 to 6 hours. In RA patients, no unexpected accumulation of Kineret was observed after daily subcutaneous doses for up to 24 weeks. The influence of demographic covariates on the pharmacokinetics of Kineret was studied using population pharmacokinetic analysis encompassing 341 patients receiving daily subcutaneous injection of Kineret at doses of 30, 75, and 150 mg for up to 24 weeks. The estimated Kineret clearance increased with increasing creatinine clearance and body weight. After adjusting for creatinine clearance and body weight, gender and age were not significant factors for mean plasma clearance. In NOMID patients, at a median SC dose of 3 mg/kg once daily and a median treatment time of 3.5 years, the median (range) steady-state serum exposure of anakinra was C_{max} 3628 (655–8511) ng/mL (n=16) and C_{24h} 203 (53–1979) ng/mL (n=16). The median (range) half-life of anakinra was 5.7 (3.1–28.2) hours (n=12). There was no obvious gender difference. Patients With Renal Impairment:

The mean plasma clearance of Kineret in subjects with mild (creatinine clearance 50-80 mL/min) and moderate (creatinin clearance 30-49 mL/min) renal insufficiency was reduced by 16% and 50%, respectively. In severe renal insufficiency and end stage renal disease (creatinine clearance < 30 mL/min¹), mean plasma clearance declined by 70% and 75%, respectively. Less than 2.5% of the administered dose of Kineret was removed by hemodialysis or continuous ambulatory peritoneal dialysis. Based on these observations, a dose schedule change should be considered for

[see Dosage and Administration (2.2)].

Patients with Hepatic Dysfunction:
No formal studies have been conducted examining the pharmacokinetics of Kineret administered subcutaneously in patients with hepatic impairment.

subjects with severe renal insufficiency or end stage renal disease

13 NONCLINICAL TOXICOLOGY

13.1 Carcinogenesis, Mutagenesis, and Impairment of Fertility Long-term animal studies to evaluate the carcinogenic potent of Kineret were not conducted. Using a standard in vivo and in vitro battery of mutagenesis assays, Kineret did not induce gene mutations in either bacteria or mammalian cells. Kineret had no effects on fertility and reproductive performance indices in male and female rats at 200 mg/kg/day (approximately 25 times the maximum recommended dose)

14 CLINICAL STUDIES

14.1 Clinical Studies in RA

The safety and efficacy of Kineret have been evaluated in three randomized, double blind, placebo-controlled trials of 1790 patients ≥18 years of age with active rheumatoid arthritis (RA). An additional fourth study was conducted to assess safety. In the efficacy trials, Kineret was studied in combination with other disease-modifying antirheumatic drugs (DMARDs) other than Tumor Necrosis Factor (TNF) blocking agents (Studies 1 and 2) or as a monotherapy (Study 3). Study 1 involved 899 patients with active RA who had been on a stable dose of methotrexate (MTX) (10 to 25 mg/week) for at least 8 weeks. All patients had at least 6 swollen/painful and 9 tender joints and either a C-reactive protein (CRP) of ≥ 1.5 mg/dL or an erythrocyte sedimentation rate (ESR) of ≥ 28 mm/hr. Patients were randomized to Kineret or placebo in addition to their stable doses of MTX. The first 501 patients were evaluated for

Child

Back

Kineret® (anakinra)

signs and symptoms of active RA. The total 899 patients were

evaluated for progression of structural damage. Study 2 evaluated 419 patients with active RA who had received MTX for at least 6 months including a stable dose (15 to 25 mg/week) for at least 3 consecutive months prior to enrollment. Patients were randomized to receive placebo or one of five doses of Kineret ubcutaneous daily for 12 to 24 weeks in addition to their stable doses of MTX. Study 3 evaluated 472 patients with active RA and had similar inclusion criteria to Study 1 except that these patients had received no DMARD for the previous 6 weeks or luring the study. Patients were randomized to receive either Kineret or placebo. Patients were DMARD-naïve or had failed no more than 3 DMARDs. Study 4 was a placebo-controlled, randomized trial designed to assess the safety of Kineret in 1414 patients receiving a variety of concurrent medications for their RA including some DMARD therapies, as well as patients who were DMARD-free. The TNF blocking agents etanercept and infliximab were specifically excluded. Concurrent DMARDs included MTX, sulfasalazine, hydroxychloroquine, gold, nicillamine, leflunomide, and azathioprine. Unlike Studies 1, 2 and 3, patients predisposed to infection due to a history of underlying disease such as pneumonia, asthma, controlled diabetes, and chronic obstructive pulmonary disease (COPD) were also enrolled [see Adverse Reactions (6)]. In Studies 1, 2 and 3, the improvement in signs and symptoms of RA was assessed using the American College of Rheumatology (ACR) response criteria (ACR₂₀, ACR₅₀, ACR₇₀). In these studies, patients treated with Kineret were more likely to achieve an ACR20 or higher magnitude of response (ACR $_{50}$) and ACR $_{70}$) than patients treated with placebo (Table 3). The treatment response rates did not differ based on gender or ethnic group. The results of the ACR component scores in Study 1 are shown in Table 4. Most clinical responses, both in patients receiving placebo and patients receiving Kineret, occurred within 12 weeks of enrollment.

Table 3: Percent of Patients with ACR Responses in Studies 1 and 3

		Study 3 (No DMARDs)		
Placebo (n = 251)	Kineret 100 mg/day (n = 250)	Placebo (n = 119)	75 mg/day (n = 115)	neret 150 mg/day (n = 115)
24%	34%ª	23%	33%	33%
22%	38%°	27%	34%	43% ^a
6% 8%	13% ^b 17% ^b	5% 8%	10% 11%	8% 19%²
0% 2%	3% ^a 6% ^a	0% 1%	0% 1%	0% 1%
	(Patien Placebo (n = 251) 24% 22% 6% 8% 0%	Placebo 100 mg/day (n = 251)	Patients on MTX Kineret	Patients on MTX Kir Placebo 100 mg/day Placebo 75 mg/day n = 251 34% 23% 33% 22% 38% 27% 34% 6% 13% 5% 10% 8% 17% 8% 11% 0% 3% 0% 0%

- p < 0.05, Kineret versus placebo
- p < 0.01, Kineret versus placebo n < 0.001. Kineret versus placebo

Table 4: Median ACR Component Scores in Study 1

	Placebo		Kineret/MTX 100 mg/day (n = 250)	
Parameter (median)	Baseline	Month 6	Baseline	Month 6
Patient Reported Outcome	s			
Disability index ²	1.38	1.13	1.38	1.00
Patient global assessment ^b	51.0	41.0	51.0	29.0
Pain ^b	56.0	44.0	63.0	34.0
Objective Measures				
EŚR (mm/hr)	35.0	32.0	36.0	19.0
CRP (mg/dL)	2.2	1.6	2.2	0.5
Physician's Assessments				
Tender/painful joints ^c	20.0	11.0	23.0	9.0
Physician global				
assessment	59.0	31.0	59.0	26.0
Swollen joints ^d	18.0	10.5	17.0	9.0
3 vv 11 4		0 1 0	. 1	1

^a Health Assessment Questionnaire; 0 = best, 3 = worst; includes eight categories: dressing and grooming, arising, eating, walking, ene, reach, grip, and activities.

Kineret® (anakinra)

- b Visual analog scale; 0 = best, 100 = worst
- Scale 0 to 68 ¹ Scale 0 to 66

A 24-week study was conducted in 242 patients with active RA on background methotrexate who were randomized to receive either etanercept alone or the combination of Kineret and etanercept. The ACR₅₀ response rate was 31% for patients treated with the combination of Kineret and etanercept and 41% for patients treated with etanercept alone, indicating no added clinical benefit of the combination over etanercept alone. Serious infections were increased with the combination compared to etanercept alone [see Warnings and Precautions (5.1)]. In Study 1, the effect of Kineret on the progression of structural damage was assessed by measuring the change from baseline at month 12 in the Total Modified Sharp Score (TSS) and its subcomponents, erosion score, and joint space narrowing (JSN) score.2 Radiographs of hands/wrists and forefeet were obtained at baseline, 6 months and 12 months and scored by readers who were unaware of treatment group. A difference between placebo and Kineret for change in TSS, erosion score (ES) and JSN score was observed at 12 months (Table 5).

Table 5: Mean Radiographic Changes Over 12 Months in

Placebo/MTX		ottady 2				
Change at Month 12 Baseline Change at Month 12 Confidence Interval* P-value**			/MTX		VS.	
sion 28 1.6 25 1.1 0.5 [0.1, 1.0] 0.024 24 1.1 25 0.7 0.4 [0.1, 0.7] < 0.001 Ferences and 95% confidence intervals for the differences in change	-	Baseline	Baseline		Confidence	p-value**
24 1.1 25 0.7 0.4 [0.1, 0.7] < 0.001 Ferences and 95% confidence intervals for the differences in change		-				
	SIOII					
					ferences in chang	ge

** Based on Wilcoxon rank-sum test

The disability index of the Health Assessment Ouestionnair (HAQ) was administered monthly for the first six months and quarterly thereafter during Study 1. Health outcomes were assessed by the Short Form-36 (SF-36) questionnaire. The 1-year data on HAQ in Study 1 showed more improvement with Kineret than placebo. The physical component summary (PCS) score of the SF-36 also showed more improvement with Kineret than placebo but not the mental component summary (MCS).

14.2 Clinical Studies in NOMID

The efficacy of Kineret was evaluated in a prospective, longterm, open-label and uncontrolled study which incorporated a withdrawal period in a subset of 11 patients. This study included 43 NOMID patients 0.7 to 46 years of age treated for up to 60 months. Patients were given an initial Kineret dose of 1-2.4 mg/kg body weight. During the study, the dose was adjusted by 0.5 to 1 mg/kg increments to a protocol-specified maximum of 10 mg/kg daily, titrated to control signs and symptoms of disease. The maximum dose actually studied was 7.6 mg/kg/day. The average maintenance dose was 3 to 4 mg/kg daily. In general, the dose was given once daily, but for some patients, the dose was split into twice daily administrations for better control of disease activity. NOMÍD symptoms were assessed with a disease specific Diary Symptom Sum Score (DSSS), which included the prominent disease symptoms fever, rash, joint pain, vomiting, and headache. In addition, serum amyloid A (SAA), hsCRP, and ESR levels were monitored. Changes in clinical and laboratory parameters from baseline to Months 3 to 6 and from Month 3 (before withdrawal) to the end of the withdrawal period were assessed in the subset of patients who underwent withdrawal. The estimated changes from baseline in DSSS are summarized through Month 60 in Table 6. Results were consistent across all subgroups, including age, gender, presence of CIAS1 mutation and disease phenotype. Improvements occurred in all individual disease symptoms comprising the DSSS (Table 7), as well as in the serum markers of inflammation. For the 11 patients who went through a withdrawal phase, disease symptoms and serum markers of inflammation worsened after withdrawal and promptly

Kineret® (anakinra) responded to reinstitution of Kineret therapy. Upon withdrawal of treatment, the median time until disease flare criteria were met

Table 6. Estimated change from baseline in DSSS in

NOMID patients (N=29)			
Time point	Estimated mean change from baseline in DSSS*	95% confidence interval	
Month 3-6	-3.5	-3.7 to -3.3	
Month 12	-3.6	-3.9 to -3.3	
Month 36	-3.5	-3.8 to -3.2	
Month 60	-3.5	-3.8 to -3.1	
* M (CD) 1	1: 1 (5 (2.2)		

Mean (SD) baseline value was 4.5 (3.2)

Table 7. Individual diary key symptom scores by visit (ITT diary population

Visit (month)	Number of patients	Fever score*	Rash score*	Joint pain score*	Vomi- ting score*	Head- ache score*
Baseline	29	0.5 (0.8)	1.9 (1.1)	1.2 (1.1)	0.1 (0.2)	0.9 (1.0)
1	28	0.1 (0.1)	0.3 (0.5)	0.2 (0.3)	0.0 (0.0)	0.2 (0.3)
3	26	0.1 (0.2)	0.1 (0.2)	0.2 (0.4)	0.0 (0.1)	0.1 (0.2)
6	25	0.0 (0.1)	0.1 (0.1)	0.2 (0.4)	0.0 (0.1)	0.2 (0.3)
12	24	0.1 (0.1)	0.1 (0.2)	0.1 (0.2)	0.0 (0.1)	0.1 (0.2)
36	19	0.0 (0.2)	0.0 (0.2)	0.1 (0.3)	0.0 (0.0)	0.2 (0.6)
60	15	0.0 (0.0)	0.1 (0.3)	0.3 (0.7)	0.0 (0.0)	0.1 (0.3)
* mean (SI))					

Kineret treatment also appeared to be associated with improvement of, or stability in, assessments of other NOMID ease manifestations, such as CNS, audiogram, and visual acuity data, up to Month 60.

15 REFERENCES

- 1. Cockcroft DW and Gault HM. Prediction of creatining clearance from serum creatinine. Nephron 1976; 16:31-41. 2. Sharp JT, Young DY, Bluhm GB, et al. How many joints
- in the hands and wrists should be included in a score of radiologic abnormalities used to assess rheumatoid arthritis? Arthritis Rheum. 1985; 28:1326-1335. 3. National Cancer Institute. Surveillance, Epidemiology,
- and End Results Database (SEER) Program. SEER Incidence Crude Rates, 11 Registries, 1992-1999.

16 HOW SUPPLIED/STORAGE AND HANDLING

Kineret is supplied in single-use preservative free, prefilled glass syringes with 27 gauge needles. Each prefilled glass syringe contains 100 mg of anakinra per 0.67 mL. The full syringe contains 100 mg anakinra. Kineret is dispensed in a 4 x 7 syringe dispensing pack containing 28 syringes (NDC 66658-234-28). Kineret is also dispensed in a 1 x 7 syringe dispensing pack containing 7 syringes (NDC 66658-234-07).

Storage

Kineret should be stored in the refrigerator at 2° to 8°C DO NOT FREEZE OR SHAKE. Protect from light.

17 PATIENT COUNSELING INFORMATION Instruct patients and their caregivers on the proper dosage and

Kineret® (anakinra)

administration of Kineret and provide all patients with the "Patient information and Instructions for Use" insert. While this Patient Information and Instructions for Use provides information about the product and its use, it is not intended to take the place of regular discussions between the patient and healthcare provider. The ability to inject subcutaneously should be assessed to ensure proper administration of Kineret. The prefilled syringe contains an outer rigid plastic needle shield attached to a grey inner needle cover. Inform patients and their caregivers that the inner needle cover contains dry natural rubber (a derivative of latex), which should not be handled by persons sensitive to latex. Thoroughly instruct patients and their caregivers on the importance of proper disposal and caution against the reuse of needles, syringes, and drug product. A puncture-resistant container for the disposal of used syringes should be available to the patient. The full container should be disposed of according to the directions provided by the healthcare provider.

Inform patients that Kineret may lower the ability of their immune system to fight infections. Advise patients of the importance of contacting their doctor if they develop any symptoms of infection.

Physicians should explain to patients that almost a quarter of patients in the clinical trial experienced a reaction at the injection site. Injection-site reactions may include pain, erythema, swelling, purities, brusing, mass, inflammation, dermatitis, edema urticaria, vesicles, warmth, and hemorrhage. Inform patients or their caregivers that the prefilled syringe should be removed from refrigeration and left at room temperature for 30 minutes before injecting. Patients should be cautioned to avoid injecting into an area that is already swollen or red. Any persistent reaction should be brought to the attention of the prescribing physician. Allergic or other drug reactions:

Inform patients about the signs and symptoms of allergic and other adverse drug reactions and the appropriate actions they should take if they experience any of these signs and symptoms.

See FDA-approved patient labeling (Patient Information and Instruction for Use)



Manufactured by:

Swedish Orphan Biovitrum AB (publ) SE-112 76 Stockholm, Sweden

U.S. License No. 1859

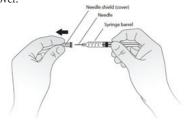
© Swedish Orphan Biovitrum AB (publ). All rights reserved.

The product, its production and/or its use may be covered by one or more US Patents, including US Patent Nos. 6,599.873. 6,858,409 and 5,075,222 as well as other patents or patents

Kineret® (anakinra)

Preparing your correct dose of Kineret: • Preparing a 100 mg dose of Kineret:

• Hold the syringe barrel and pull the cover straight off the needle. See Figure C. Do not touch the needle or push the plunger. Throw away the needle



• You may notice a small air bubble in the prefilled syringe. You do not have to remove the air bubble before injecting. Injecting the solution with the air

• Carefully place the barrel of the syringe on the table until you are ready to inject. Do not let the needle touch the table. Do not recap the needle.

How to prepare a dose of Kineret less than 100 mg: • Hold the syringe in 1 hand with the needle pointing straight upwards. See Figure D.

Put your thumb on the plunger rod and push slowly until you see a tiny liquid drop at the tip of the



• outer area of the upper arms

- abdomen (except the 2-inch area around the belly button)
- upper outer areas of the buttocks

Kineret® (anakinra)

 Turn the syringe so that the needle is now pointing downwards. Place a sterile gauze or tissue on a flat surface and hold the syringe above it with the needle pointing towards the gauze or tissue. **See Figure E**. Make sure the needle does not touch the gauze or



 Put your thumb on the plunger rod and push slowly until you can see that the top of the plunger has reached the correct number for your Kineret dose, your healthcare provider has prescribed. The liquid that was pushed out of the needle will be absorbed by

the gauze or tissue. **See Figure E**. • If you are not able to select the correct dose of Kineret, throw away the syringe and use a new one.

• Carefully place the barrel of the syringe on the table until you are ready to inject. **Do not let the needle** touch the table. Do not recap the needle.

Choose an injection site. **See Figure F**. Recommended injection sites for adults and children

Selecting and preparing the injection site:

• front of the middle thighs

Choose a new site each time you use Kineret. Choosing a new site may help avoid soreness at 1 site. Do not inject Kineret into an area of skin that is tender, red, bruised, swollen, or hard. Avoid areas of skin with scars or stretch marks. Do not inject Kineret close to a vein that you can see under the surface of

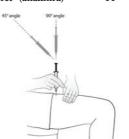
• Clean your injection site with an alcohol swab. Let the area dry completely.

Back

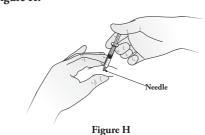
Giving your injection: Gently pinch a fold of skin at the cleaned injection

See Figure G.

With your other hand, hold the syringe like a pencil at a 45 degree to 90 degree angle to the skin. With a quick, dart-like motion insert the needle into the skin.

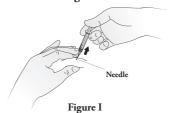


Step 10. After the needle is inserted into the skin, slowly push the plunger all the way down to inject Kineret. See Figure H.



Step 11.

When the syringe is empty, pull the needle out of the skin while carefully keeping the needle at the same angle as inserted. See Figure I.



Kineret® (anakinra)

Step 12. Place a dry cotton ball or gauze pad over the injection site and press for several seconds. **See Figure J**. Do not use an alcohol swab as it may cause stinging.



Figure]

Important Information about your Kineret prefilled

- Use each Kineret prefilled syringe only 1 time. Do **not** use a syringe more than 1 time. **Do not** recap a
- You may not have to use all of the liquid medicine in the prefilled syringe. Your healthcare provider will show you how to find the correct dose of Kineret for you or your child. • If you notice that some medicine is left in the

prefilled syringe, do not inject again with the same

• If you drop a prefilled syringe, do not use it. The glass syringe may be broken, or the needle may be bent or dirty. Throw away the prefilled syringe

prefilled syringe.

and replace it with a new one. Take a new prefilled syringe from what would be the last day of the week in your current box. For example, if you start on Wednesday, the last day of the week in your series is Tuesday. After using all the remaining prefilled syringes in your current box, start your next box of Kineret prefilled syringes.

Kineret® (anakinra)

- Disposal of your Kineret syringes: • Put your used syringes in a FDA-cleared sharps disposal container right away after use. Do not throw away (dispose of) loose syringes in your household trash.
- If you do not have a FDA-cleared sharps disposal container, you may use a household container that is: - made of a heavy-duty plastic
- can be closed with a tight-fitting, puncture-resistant
- lid, without sharps being able to come out - upright and stable during use
- leak-resistant - properly labeled to warn of hazardous waste inside the container
- When your sharps disposal container is almost full, vou will need to follow your community guidelines for the right way to dispose of your sharps disposal container. There may be state or local laws about how you should throw away used needles and syringes. For more information about safe sharps disposal, and for specific information about sharps disposal in the state that you live in, go to the FDA's
- website at: http://www.fda.gov/safesharpsdisposal. • Do not dispose of your used sharps disposal container in your household trash unless your community guidelines permit this. Do not recycle your used sharps disposal container.
- Throw away the wet gauze or tissue with your syringe and clean the table surface with a fresh swab.

This Patient Information and Instructions for Use has been approved by the U.S. Food and Drug

Kineret® (anakinra)

SODI

Manufactured by:

Swedish Orphan Biovitrum AB (publ) SE-112 76 Stockholm, Sweden License No. 1859

© Swedish Orphan Biovitrum AB (publ). All rights

Revised Date: 10/2013